# Performance & Quality Improvement (PQI) Report

Data for week ended Sunday, January 5, 2025



## **Mission**

Improving safety, permanency and well-being for all children in Polk, Highlands, and Hardee Counties

## Vision

To eliminate child abuse and neglect in Polk, Highlands, and Hardee Counties











# **Community Based Care Lead Agency Scorecard**

Heartland

1325

60.0%

09/30/24

54.11%

51.30%

50.57%

51.56%

48.51%

55.01%

41.43%

57.45%

54.22%

42.06%

44.14%

63.37%

55.68%

53.21%

56.58%

48.62%

51.74%

53.55%

51.73%

foster care.

1161

4.50

10/01/23

4.27

3.70

6.15

4.15

5.65

4.09

3.94

4.27

4.68

5.18

4.55

3.23

8.64

4.01

4.91

7.10

6.28

4.88

5.18

days.

1158

99.5%

10/01/23

99.82%

99.80%

99.91%

99.72%

99.76%

99.93%

99.91%

99.87%

99.35%

99.75%

99.78%

99.72%

99.19%

99.71%

99.89%

99.84%

99.61%

99.58%

99.15%

together.

1166

65.0%

09/30/24

64.08%

66.92%

56.38%

54.01%

60.32%

68.82%

52.76%

55.56%

57.29%

46.29%

56.37%

61.96%

61.71%

44.74%

59.06%

53.44%

49.72%

63.39%

57.56%

		_	_
FY 24-25	Quarter 1	Perform.	ance

of-home care for permanent home

24 months or

more

1237

37.9%

10/01/23

39.02%

41.26%

53.56%

50.43%

40.42%

42.19%

51.38%

28.57%

45.93%

45.26%

51.15%

45.45%

41.77%

57.58%

45.95%

58.01%

53.11%

52.91%

48.19%

of-home care

between 12 and

23 months.

1160

43.8%

10/01/23

56.65%

54.84%

66.55%

39.17%

46.76%

71.63%

60.19%

80.00%

46.41%

51.52%

49.91%

49.01%

34.87%

46.67%

53.45%

61.63%

58.08%

54.04%

50.56%

for children in Out-for children in out-

of entering care.

1159

35.2%

10/01/22 to

09/30/23

32.67%

40.12%

42.23%

20.95%

20.21%

36.36%

25.37%

37.50%

24.55%

25.69%

33.23%

34.82%

28.51%

22.09%

36.16%

31.21%

23.59%

38.70%

30.53%

Measures | within 12 months

Standard

**Reporting Period** 

ChildNet-Broward

ChildNet-Palm Beach

Citrus Health Network

Family Integrity Program

**Heartland for Children** 

Kids First of Florida, Inc.

NWF Health Network - East

NWF Health Network - West

Safe Children Coalition

Statewide

Partnership for Strong Families

Kids Central, Inc.

**FSS Suncoast** 

Childrens Network of SW Florida

Childrens Network-Hillsborough

Communities Connected for Kids

Community Partnership for Children

Family Partnerships of Central Florida

Family Support Services of North Fla

Quarterly Scheduled FSFN Listing Report #

of a prior verified

maltreatment

1229

90.3%

07/01/22 to

06/30/23

93.66% 96.38%

95.63%

93.72%

95.73%

93.02%

95.10%

96.31%

94.13%

94.93%

94.37%

97.30%

94.86%

95.12%

93.03%

90.78%

94.38%

94.74%

94.05%

FY 24-25, Quarter 1 Performance													
CBC Lead Agency Scorecard Performance Table	Safety	Permanency	Permanency	Permanency	Permanency	Safety	Safety	Well-Being	Permanency	Permanency	Permanency		
	1. Children with	2.Children	3. Children	4. Children	5. Children who	6. Rate of children	7. Percent of	8. Percent of	9. Rate of	10. Percent of	11. Percent of		
	no recurrence of	achieving	achieving	achieving	do not re-enter	not abused or	children not	children under	children's	children placed	sibling groups		
	verified	permanency	permanency	permanency	foster care within	neglected while in	abused or	supervision who	placement moves	with relatives or	where all siblings		
	maltreatment	within 12 months	within 12 months	within 12 months	12 months of	out-of-home care.	neglected while	are seen every 30	per 1,000 days in	nonrelatives.	are placed		

moving to a

1162

94.4%

10/01/21 to

09/30/22

95.16%

92.82%

94.37%

96.39%

90.07%

94.29%

86.46%

91.67%

90.38%

95.45%

91.44%

93.85%

93.50%

87.50%

88.61%

96.21%

95.05%

88.52%

92.60%

1272

9.07

07/01/23 to

06/30/24

6.90

4.40

4.50

7.96

6.21

13.43

6.20

10.38

7.66

3.96

4.14

5.75

4.47

3.21

7.01

9.30

6.90

7.89

6.46

receiving in-home

services.

1156

95.0%

07/01/23 to

06/30/24

95.44%

96.31%

97.86%

98.08%

98.07%

95.07%

97.68%

97.85%

95.37%

97.10%

96.11%

96.56%

96.22%

100.00%

95.90%

95.14%

95.77%

96.34%

96.59%

## **Prior Month End**

## Scorecard Measure #4 - Children Under Supervision Who Are Seen Every Thirty Days

November 2024 as of 12/08/2024

Report Date Range: 11/01/2024 to 11/30/2024

Agency	# of Children <u>Not</u> seen in 30 days	% of Children seen timely
CHS	3	99.90% ⊁
LSF	0	99.94% 🧡
OHU	1	99.99% ⊁
NTF	1	99.58% 🗡
HFC	5	99.93% ⊁
Statewide		99.80%

Source Monthly: "Children Under Supervision Who Are Seen Every Thirty Days - Report #1144"

Target of 99.5%

### **Current Month**

## Scorecard Measure #4 - Children Under Supervision Who Are Seen Every Thirty Days

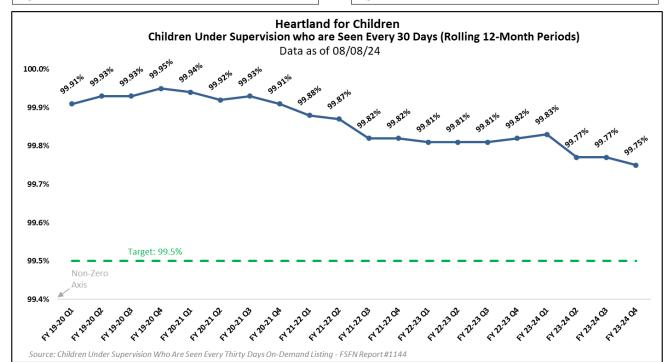
December 2024 as of 01/05/2025

Report Date Range: 12/01/2024 to 12/31/2024

Agency	# of Children <u>Not</u> seen in 30 days	% of Children seen timely
CHS	5	99.83% ⊁
LSF	3	99.91% 🧡
OHU	2	99.95% 🗡
NTF	3	99.65% 🗡
HFC	13	99.89% 🗡
Statewide		99.70%

Source Monthly: "Children Under Supervision Who Are Seen Every Thirty Days - Report #1144"

Target of 99.5%



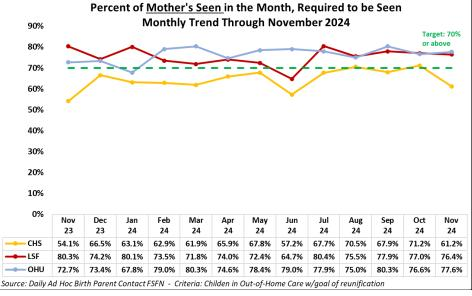
# Current Month

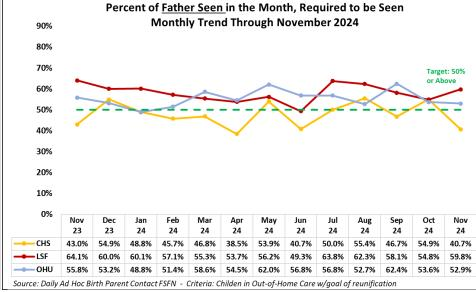
	Birth Parent Contact Completed  December 2024 as of 01/05/2024 (Point in Time)												
AGENCY	# Moms Required	# Moms Completed	Mom % Completed	# Dads Required	# Dads Completed	Dad % Completed							
CHS	105	62	59.0%	78	35	44.9%							
LSF	130	90	69.2%	92	51	55.4%							
OHU	146	106	72.6%	103	50	48.5%							
TOTAL	381	258	67.7%	273	136	49.8%							

Criteria: Childen in Out-of-Home Care wgoal of reunification Source: Daily Ad Hoc Birth Parent Contact FSFN

Mothers Seen Target: 70% Fathers Seen Target: 50%

- Mother Contact, Target is 70% or above
- Father Contact, Target is 50% or above





# **Case Transfer Staffing Data**

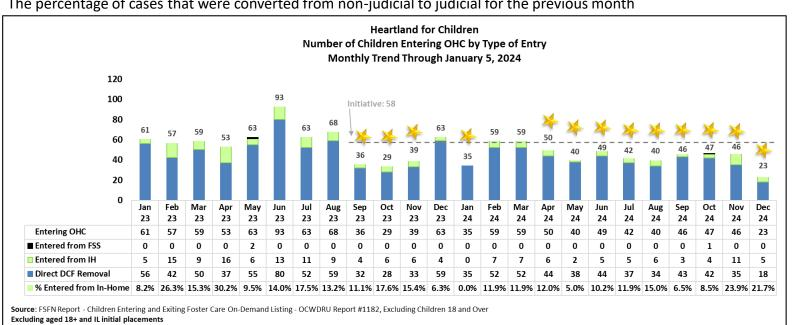
Case Transfer Data For Fiscal Year 2023/24 - Data as of 01/05/2025



	JUL	AUG	SEPT	ост	NOV	DEC	JAN	F	FEB I	MAR	APR	MAY	JUN						19-20 Totals		JUL	AUG	SEPT	ОСТ	NOV	DEC	JAN	FEB	MAR	APR	MAY	JUN				21-22 Totals		
								١	Numb	er of	Child	lren															NON-	UDIC	IAL IN	HOME	E SERV	ICES						
CHS	17	13	6	17	10	3	0		0	0	0	0	0	66	204	347	358	426	414	CHS	0	0	0	0	0	0	0	0	0	0	0	0	0	12	85	116	136	90
LSF	14	20	25	13	12	13	0		0	0	0	0	0	97	212	401	355	443	439	LSF	0	0	0	0	0	0	0	0	0	0	0	0	0	16	98	95	97	112
NTF	29	14	27	30	14	10	0		0	0	0	0	0	124	185	0	0	0	0	NTF	29	21	27	30	12	10	0	0	0	0	0	0	129	173	0	0	0	0
OHU Polk	2	21	3	4	10	1	0		0	0	0	0	0	41	78	141	147	162	177	OHU Polk	0	0	0	0	0	0	0	0	0	0	0	0	0	7	25	31	65	31
One Hope	28	27	30	30	16	4	0		0	0	0	0	0	135	479	439	503	550	518	One Hope	0	0	0	0	0	0	0	0	0	0	0	0	0	0	53	35	45	32
Total	90	95	91	94	62	31	0		0	0	0	0	0	463	1158	1328	1363	1581	1548	Total	29	21	27	30	12	10	0	0	0	0	0	0	129	208	261	277	343	265
									Out o	of Ho	me C	are															ocs,	ICPC	Court	esy Su	upervis	ion						
CHS	13	12	3	17	10	2	0		0	0	0	0	0	57	141	229	200	220	240	CHS	0	0	0	0	0	0	0	0	0	0	0	0	0	0	0	0	0	0
LSF	10	12	14	12	12	12	0		0	0	0	0	0	72	151	237	188	267	253	LSF	0	0	0	0	0	0	0	0	0	0	0	0	0	0	0	0	2	0
OHU Polk	2	15	3	4	3	1	0		0	0	0	0	0	28	47	98	103	75	91	NTF	0	0	0	0	2	0	0	0	0	0	0	0	2					
One Hope	2	0	7	10	2	2	0		0	0	0	0	0	23	164	102	113	150	106	OHU Polk	0	0	0	0	0	0	0	0	0	0	0	0	0	0	0	0	0	0
Total	27	39	27	43	27	17	0		0	0	0	0	0	180	503	666	604	712	690	One Hope	24	25	23	18	14	0	0	0	0	0	0	0	104	292	270	338	351	360
																				Total	24	25	23	18	16	0	0	0	0	0	0	0	106	292	270	338	353	360
								ı	N - H	OME	JUDIO	CIAL											1	Reinst	ateme	ent of	Prote	ctive S	Service	s Sup	erviso	n (No	tice of	Hearing	s)			
CHS	0	0	0	0	0	0	0		0	0	0	0	0	0	17	10	4	17	38	CHS	0	0	3	0	0	0	0	0	0	0	0	0	3	17	17	17	26	8
LSF	0	6	6	0	0	1	0		0	0	0	0	0	13	9	10	16	23	40	LSF	3	0	3	0	0	0	0	0	0	0	0	0	6	12	35	46	36	10
OHU Polk	0	1	0	0	0	0	0		0	0	0	0	0	1	7	0	2	10	40	OHU Polk	0	0	0	0	0	0	0	0	0	0	0	0	0	8	1	2	7	8
One Hope	0	0	0	0	0	0	0		0	0	0	0	0	0	8	6	6	4	8	One Hope	1	0	0	0	0	0	0	0	0	0	0	0	1	4	4	0	0	0
Total	0	7	6	0	0	1	0		0	0	0	0	0	14	49	27	28	54	126	Total	4	0	6	0	0	0	0	0	0	0	0	0	10	41	57	65	69	26

# **Children Entering Out of Home Care**

The percentage of cases that were converted from non-judicial to judicial for the previous month





# No new re-entry into OHC entered into FSFN in the current reporting period.

Number of Children in a Recent Removal Episode Who Have Had a Prior Reunification or Permanent Guardianship

Source: FSFN Data Warehouse Ad Hoc Report,

# Scorecard Measures 5 – Children Who Do Not Re-Enter into OHC after Achieving Permanency

SM05 - Percent of children exiting care to a permanent home within 12 months of entering care - Target = 94.4% or Greater

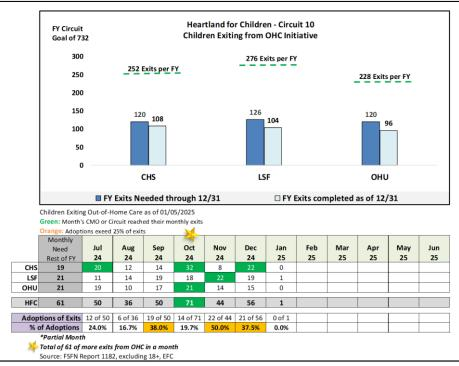
# FY 24/25 Contract Measure – Target = 94%

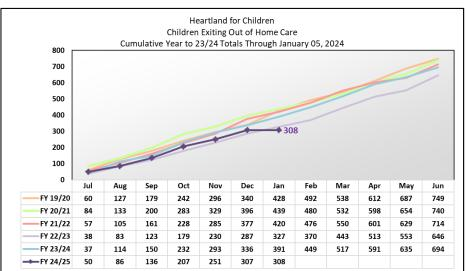
# FY 24/25 as of 01/05/2025

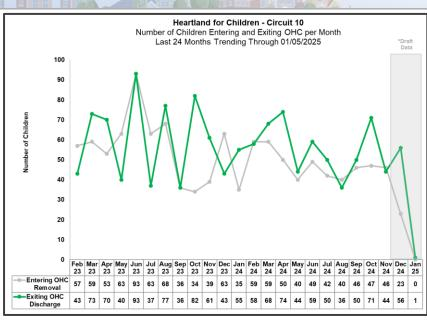
Children Who Do Not Re-Enter Care within 12 Months for Children Achieving Permanency July 2023 - June 2024

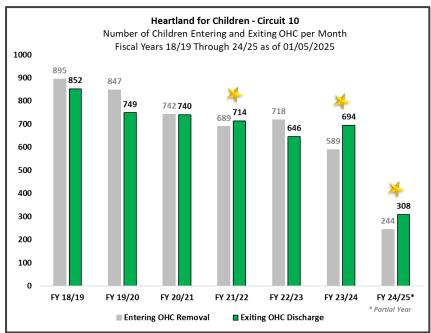
Agency	<b>Maintained</b> No Removal Episode	Total Children Permanency w/in 1 year	Percentage Permanency Maintained
CHS	85	92	92.39%
LSF	87	87	100.00%
OHU	69	73	94.52%
HFC Total	242	253	95.65%
Statewide	2,610	2,792	93.48%

Source: Children Who Do Not Re-Enter Foster Care within Twelve (12) Months of Moving to a Permanent Home On-Demand Listing, Report #1100









FY 24/25, Target 35%

Children Achieving Permanency within 0-12 Mths for Children Entering OHC July 2023 to June 2024

(as of 01/05/2025)

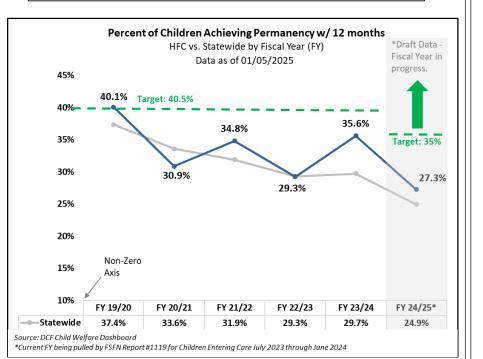
Percent Timely FY 23/24 (last FY)

By Unit

				F1 23/24		
Agency	Permanency within 12 mths	Total Children Entered OHC	Percent Timely Permanency	(last FY)		
CHS	54	179	30.2%	36.8%		
LSF	50	197	25.4%	36.1%		
OHU	59	222	26.6%	33.8%		
HFC Total	163	598	27.3%	35.6%		
Statewide	1,993	7,989	24.9%	29.7%		

Source: Children Exiting OHC to a Permanent Home within Twelve Months of Entering Care #1119

\*Permanency = adoption, permanent guardianship or reunification w/ parent



FY 2024 / 2025, Target 35%

Children Achieving Permanency within 0-12 Mths for Children Entering OHC July 2023 - June 2024

(as of 01/05/2025)

Agency / Unit (Actual)	Permanency within 12 mths	Total Children Entered OHC	Percent Timely Permanency
CHS	54	179	30.2%
141834-CHSFL 🔀	7	13	53.8%
141846-CHSFL	4	19	21.1%
141839-CHSFL	9	51	17.6%
141835-CHSFL (Adop)	7	20	35.0%
141852-CHSFL 💥	24	51	47.1%
LSF	50	197	25.4%
141828-LSF	9	34	26.5%
141827-LSF	7	37	18.9%
141836-LSF	4	14	28.6%
141845-LSF 💥	6	15	40.0%
141848-LSF	4	18	22.2%
141849-LSF	10	46	21.7%
141850-LSF (Adop)	6	10	60.0%
141929-LSF	4	21	19.0%
14-HFC-LSF ADMIN (IL)	0	2	0.0%
OHU	59	222	26.6%
142853-OHU-HARDEE	4	23	17.4%
142854-OHU-HIGHLANDS (IL)	0	1	0.0%
142855-OHU-HIGHLANDS	19	90	21.1%
140121-OHU-HIGHLANDS (Adop)	4	17	23.5%
142858 OHU-POLK 💢	16	41	39.0%
142852-OHU-POLK	9	31	29.0%
142856-OHU-POLK 🤾	7	19	36.8%
HFC Total	163	598	27.3%
Statewide	1,993	7,989	24.9%

Source: Children Exiting OHC to a Permanent Home within Twelve Months of Entering Care #1119
\*Permanency = adoption, permanent guardianship or reunification w/ parent

# Children Achieving Permanency in 12 Months for Children in Out-of-Home Care

FY 24/25 Target is 43.8%

Heartland for Children

## FY 24/25, Target 43.8%

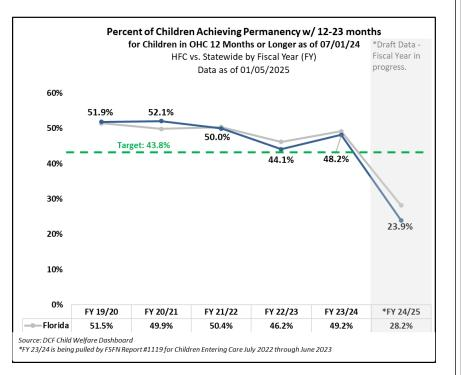
Children Achieving Permanency within 12-23 Mths for Children in OHC 12-23 Months as of 07/01/24 (as of 01/05/2025)

Percent Timely FY 23/24

By Unit

			FY 23/24
Permanency within 12-23 mths	Total Children LOS 12-23 mths	Percent Timely Permanency	(last FY)
26	118	22.0%	52.4%
30	110	27.3%	49.5%
23	102	22.5%	42.4%
79	330	23.9%	48.2%
1,372	4,868	28.2%	49.2%
	within 12-23 mths 26 30 23 79	within 12-23 mths     Total Children LOS 12-23 mths       26     118       30     110       23     102       79     330	within 12-23 mths         Total Children LOS 12-23 mths         Percent Timely Permanency           26         118         22.0%           30         110         27.3%           23         102         22.5%           79         330         23.9%

Source: Children Achieving Permanency w/ 12 Months for children in OHC 12-23 Months #1138 \*Permanency = adoption, permanent guardianship or reunification w/ parent



FY 24/25, Target 43.8%

Children Achieving Permanency within 12-23 Mths for Children in OHC 12-23 Months as of 07/01/24

(as of 01/05/2025)

Agency / Unit	Permanency within 12 mths	Total Children Entered OHC	Percent Timely Permanency
CHS	26	118	22.0%
141846-CHSFL	5	16	31.3%
141839-CHSFL	4	22	18.2%
141835-CHSFL (Adop)	4	23	17.4%
141852-CHSFL	10	23	43.5%
LSF	30	110	27.3%
141828-LSF	1	17	5.9%
141827-LSF	2	14	14.3%
141836-LSF 🗡	5	8	62.5%
141845-LSF 🔏	4	6	66.7%
141848-LSF	3	10	30.0%
141849-LSF	6	27	22.2%
141850-LSF (Adop) 🦂	5	10	50.0%
141929-LSF	4	17	23.5%
OHU	23	102	22.5%
142853-OHU-HARDEE	4	21	19.0%
142855-OHU-HIGHLANDS	1	13	7.7%
140121-OHU-HIGHLANDS (Adop)	6	15	40.0%
142858 OHU-POLK	5	16	31.3%
142852-OHU-POLK	5	13	38.5%
142856-OHU-POLK	2	23	8.7%
HFC Total	79	330	23.9%
Statewide	1,372	4,868	28.2%

Children Exiting Out-of-Home Care to a Permanent Home within Twelve Months for Children in Out-of-Home Care Twelve to Twenty-Three Months On-Demand Listing - Report #1138

**Percent** 

**Timely** 

Ву

Unit

FY 23/24 Target is 37.3%

Statewide Measure - FY 24/25, Target 37.3%

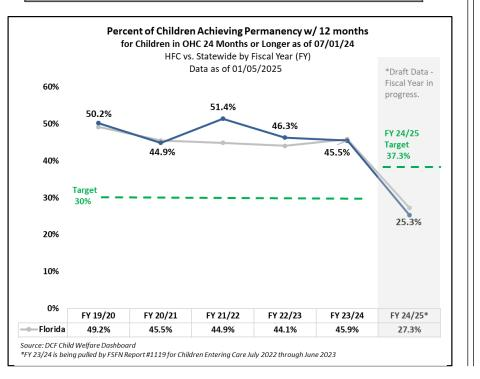
Children Achieving Permanency within 12 Months for Children in OHC 24+ Months as of 07/01/24

(as of 01/05/2025)

FY 24/25 **Total Children in** (last FY) **Permanency Percent Timely** OHC 24+ Agency Since July 1st Permanency Months 22 92 43.6% CHS 23.9% LSF 24 113 21.2% 46.1% OHU 32 103 31.1% 46.4% **HFC Total 78** 308 25.3% 45.5% 1,397 27.31% 5,115 45.9% Statewide

Source: Children Achieving Permanency w/ 12 Months for children in OHC 24 Months or Longer #1197

\*Permanency = adoption, permanent guardianship or reunification w/ parent



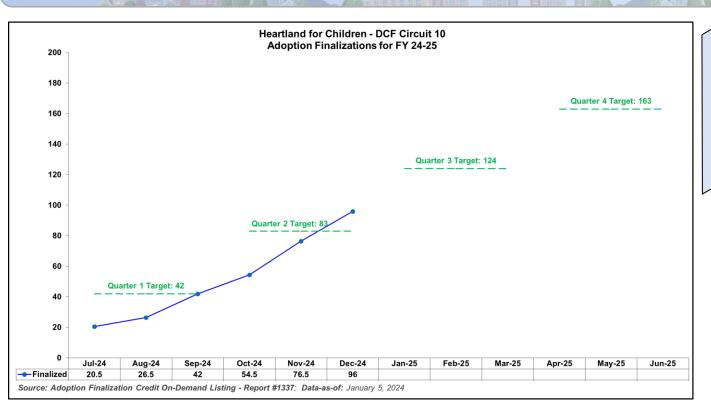
Statewide Measure - FY 24/25, Target 37.3% Children Achieving Permanency within 12 Months

for Children in OHC 24+ Months as of 07/01/24

(as of 01/05/2025)

Agency / Unit	Permanency Since July 1st	Total Children in OHC 24+ Months	Percent Timely Permanency
CHS	22	92	23.9%
141832-CHSFL (IL)	0	5	0.0%
141846-CHSFL	2	6	33.3%
141839-CHSFL	2	15	13.3%
141835-CHSFL (Adop) 🔏	17	41	41.5%
141852-CHSFL	1	10	10.0%
LSF	24	113	21.2%
141828-LSF	6	33	18.2%
141827-LSF	0	6	0.0%
141836-LSF 🗡	7	16	43.8%
141845-LSF	3	9	33.3%
141848-LSF	1	8	12.5%
141849-LSF	1	9	11.1%
141850-LSF (Adop)	0	2	0.0%
141929-LSF	6	25	24.0%
OHU	32	103	31.1%
142853-OHU-HARDEE	2	12	16.7%
142855-OHU-HIGHLANDS	0	17	0.0%
140121-OHU-HIGHLANDS (Adop)	<del>*</del> 25	41	61.0%
142858 OHU-POLK	0	12	0.0%
142852-OHU-POLK	1	4	25.0%
142856-OHU-POLK	4	14	28.6%
HFC Total	78	308	25.3%
Statewide	1,397	5,115	27.3%

Children Exiting Out-of-Home Care to a Permanent Home within Twelve Months for Children in Out-of-Home Care Twenty-Four Months or More On-Demand Listing - Report #1197

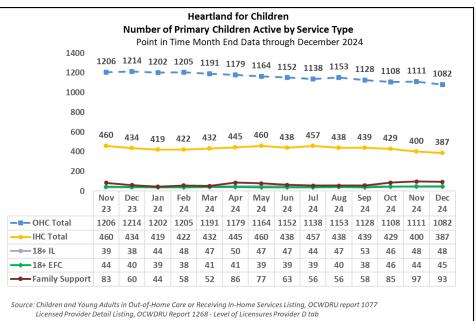


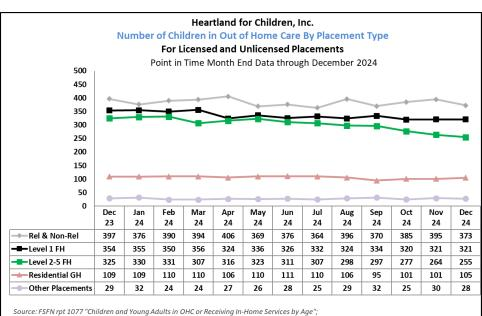
# Upcoming Finalization Dates FY(24/25)

- January 15 & 22, 2025
- February 12 & 19, 2025
- March 12 & 19, 2025

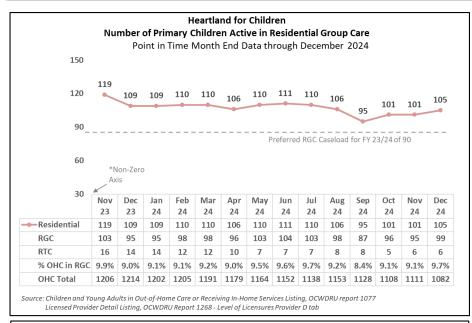
Adoption Finalizations (YTD) FY 24-25 - 2nd Quarter Data as of 01/05/25							
СМО	Finalized Adoptions YTD						
CHS	21						
LSF	33.5						
OHU	41.5						
Total	96						

FY 2024-2025 (Q2 Update) Quarterly Adoption Target Data as of 01/05/25									
смо	Q2 Needed	Q2 Actuals							
CHS	23.5	18.5							
LSF	21.5	22							
OHU	0	13.5							
Quarterly Total	45	54							





FSFN rpt 1268 "Licensed Provider Detail Listing, Level of Licensures Provider" tab

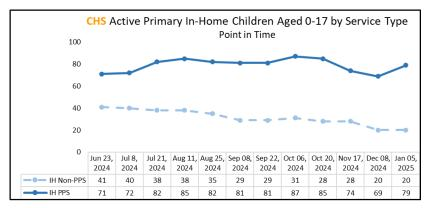


	Heartland For Children (Red Line)  Percentage of Primary OHC Children Active in RGC - HFC vs. Statewide  Point in Time Month End Data through December 2024													
12%														→ TB
10%	9.9%	9.0%		-				9,6%	9.7%					9.7%
8%			9.1%	9.1%	9.2%	9.0%	9.5%	51070	31770	9.2%	8.4%	9.1%	9.1%	31170
6%														
4%														
2%														
0%	Nov 23	Dec 23	Jan 24	Feb 24	Mar 24	Apr 24	May 24	Jun 24	Jul 24	Aug 24	Sep 24	Oct 24	Nov 24	Dec 24
•−FL	9.6%	9.6%	10.0%	10.2%	10.1%	10 E0/	10.9%	11.2%	11.3%	11.4%	11.3%	11.3%	11.6%	TBA

# Circuit 10 Percent of Group Homes, Percent of Beds Licensed and Utilized Point in Time as of November 2024 Month End

Group Home / Shelter Type	Currently licensed beds	% utilized previous month	Number of beds on the horizon for development
Shelter - NFI	12	55.0%	0
Shelter – YFA George Harris	24	66.7%	0
At-Risk: Anchor House	12	51.3%	17
At-Risk: Anchor's Haven House	ı	-	-
At-Risk: Anchor's Girls Home	-	-	-
At-Risk: A Second Chance	6	55.4%	0
At-Risk: Serenity Place-Chandler	6	80.7%	0
At-Risk: Serenity Place-Julius	6	95.1%	0
At-Risk: Serenity Place-Villa	12	70.2%	0
At-Risk: Integrity Care - Kaley	6	94.6%	0
At-Risk: Integrity Care - Kittansett	6	48.4%	0
At-Risk: Integrity Care - Sunset	6	74.2%	0
At-Risk: Integrity Care - Whispering	6	90.9%	0

14



	LSF Active Primary In-Home Children Aged 0-17 by Service Type											
100												
80	-	-	-	-	-							
60										-	-	_
40	•-					<b></b>	- + -					_
20												
0												
· ·	Jun 23,	Jul 8,	Jul 21,	Aug 11,	Aug 25,	Sep 08,	Sep 22,	Oct 06,	Oct 20,	Nov 17,	Dec 08,	Jan 05,
	2024	2024	2024	2024	2024	2024	2024	2024	2024	2024	2024	2025
— IH Non-PPS	34	33	32	29	34	35	35	35	35	32	30	29
IH PPS	79	77	77	75	77	72	65	70	70	60	55	59

100	OHU Active Primary In-Home Children Aged 0-17 by Service Type Point in Time											
80	7		-0-	7		1						
60					-			•	-			-
40												
20												
0						6 00	6 00	0 . 05	0 . 00		D 00	
	Jun 23, 2024	Jul 8, 2024	2024	Aug 11, 2024	Aug 25, 2024	Sep 08, 2024	Sep 22, 2024	2024	2024	Nov 17, 2024	2024	Jan 05, 2025
a III N PDC												
— IH Non-PPS		75	72	69	64	69	68	63	61	60	61	62
IH PPS	87	81	81	83	83	80	72	69	68	63	62	62

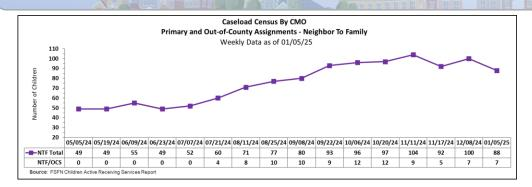
					Heartlar	nd for Chile	dren					
		Active Pri	mary Chile	dren Aged		_		vices - PP	S and Nor	n-PPS		
	Data as of 01/05/25											
СМО	In-Home	0-4	5	6	7-9	10	11	12-15	16-23	24-35	36+	CMO Total
OWIO	Service Type	Months	Months	Months	Months	Months	Months	Months	Months	Months	Months	omo rota
CHS	Non-PPS	2	0	0	13	2	0	0	3	0	0	20
CHS	PPS	38	9	14	10	0	1	5	2	0	0	79
	CHS Total	40	9	14	23	2	1	5	5	0	0	99
LSF	Non-PPS	10	3	0	4	6	0	0	5	1	0	29
LSF	PPS	33	8	3	11	0	1	3	0	0	0	59
	LSF Total	43	11	3	15	6	1	3	5	1	0	88
OHU	Non-PPS	22	1	9	7	3	2	3	6	1	8	62
OHU	PPS	37	7	2	12	0	0	3	1	0	0	62
	OHU Total	59	8	11	19	3	2	6	7	1	8	124
NTF	Non-PPS	75	2	4	0	0	0	0	0	0	0	81
	NTF Total	75	2	4	0	0	0	0	0	0	0	81
LIEO	Non-PPS	109	6	13	24	11	2	3	14	2	8	192
HFC	PPS	108	24	19	33	0	2	11	3	0	0	200
	HFC Total	221	30	32	57	11	4	14	17	2	8	396
Source: Child	dren and Young Add	ılts Actively	Receiving I	H Services o	or in OHC Ca	are Daily List	ing - FSFN I	Report #132	9		.,	.,

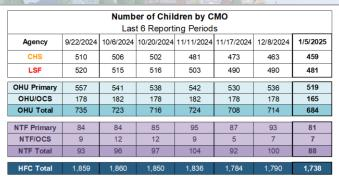
Source: Children and Young Adults Actively Receiving IH Services or in OHC Care Daily Listing - FSFN Report #1329

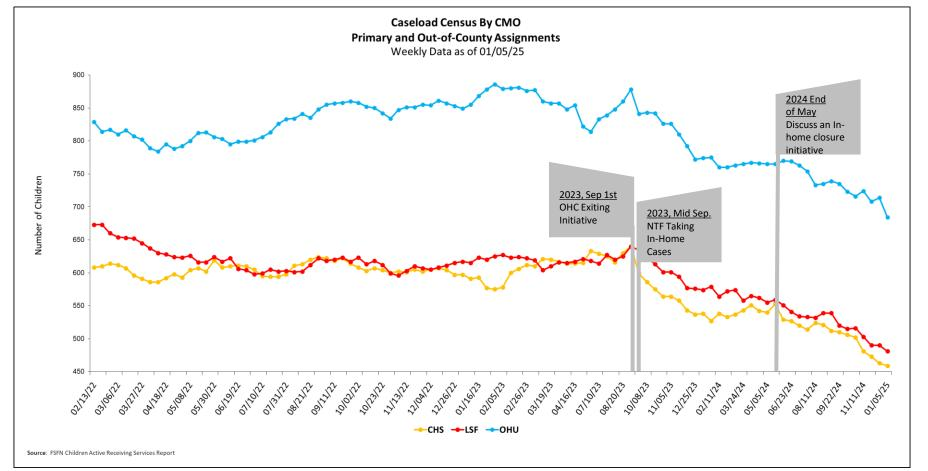
PPS = Post Placement Supervision; Non-PPS = DCF Case Transfer to CMO, In-Home Services

### In-Home Service Providers Caseload and Referrals Received

Point-in-Tim	e as of Jan	uary 5, 202	24	
In-Home Provider/Service	Current Census	Immediate Openings	Projected Openings within next 3 weeks (need Referrals to fill)	Mindshare Referrals from Oct 21 to Nov 17 (Referrals Since the last PQI date)
Youth Villages	36	7	4	5
Neighbor To Family (Safety Mgmt)	28	1	12	7
PRC Home to Stay (Reunification)	-	-	-	5
PRC Home to Stay (Prevention)	-	-	-	6
SCARF (Family Support)	51	0	6	38
SCARF (Legal)	15	2	2	-
UW Supervised Visitation	2	7	0	-
CHS BSFT	13	4	4	-
CHS CPP	12	0	0	-
NFI FFT- Traditional	23	10	10	26
NFI FFT- Prevention	9	1	1	-
NFI FFT- Foster Care	33	1	1	3
Chosen	3	7	7	1







Average Caseload of Case Managers									
	1-5	6-15	16-24	25-29	30+	Total	Avg # of		
CMO	Children in	Case	Children						
	Caseload	Caseload	Caseload	Caseload	Caseload	Managers*	per CM		
CHS	4	8	6	0	8	26	17.7		
LSF	3	1	17	3	1	25	19.2		
OHU	5	6	6	6	9	32	21.4		
NTF	0	3	3	0	0	6	14.7		
# of	12	18	32	9	18	89	19.2		

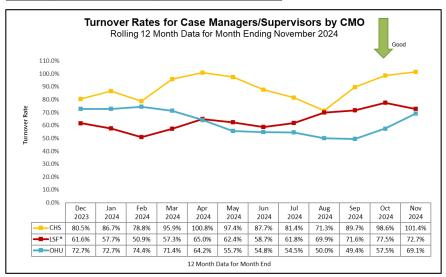
Percen	Percent of Case Managers That Are at or Under the									
National Caseload Standard of 15										
	# Case Managers	Downsont at 1F								
СМО	w/ Primary	Caseload at	Percent at 15							
	Caseload	15 or lower	or lower							
CHS	26	12	46.2%							
LSF	25	4	16.0%							
OHU	32	11	34.4%							
NTF	6	3	50.0%							
HFC	89	30	33.7%							

Caseload = Number of Children with Primary or Out of County assignment.

# **Turnover Rates for Case Managers/Supervisors**

12 Month Case Manager Turnover Rates by Agency

Employee Turnover Rates By CMO									
12 Month Data for Month Ended November 2024									
CMO	Case Manager	Case Manager Supervisor							
CHS	101.4%	30.0%							
LSF*	72.7%	23.1%							
OHU	69.1%	66.7%							



<sup>\*</sup> Data Excludes Unit Supervisors, FTC Facilitators & Resigned CMs Count



Caseload of 1 - 5 Children (+5)							
СМО	#						
CHS	Jimenez, Jeannette	5					
OHU	Bellanfante, Jamie	5					
CHS	Wiggs, Sunni	5					
LSF	Moran, Bernice	4					
CHS	Washington, Victoria	2					
OHU	Colatorti, Jeannine	2					
CHS	Denmark, Sandi	1					
LSF	Hayes, Tiffani	1					
OHU	Thompson, Wyshana	1					

Cas	Caseload of 6 - 15 Children (+6)			
СМО	Case Workers	#		
LSF	Newton, Kimberly	15		
NTF	Conklin, Danielelle	13		
OHU	Shay, Ryan	13		
OHU	Bowen, Kendall	12		
CHS	Joseph, Ketty	9		
NTF	Boule, Adriana	9		
NTF	Bates, Brittany	9		
CHS	Henry, Jayden	8		
CHS	Luskey, Taylor	8		
CHS	Olivas, Hope	7		
CHS	Clemmons, Sabrina	7		
CHS	Whetsell-Thorpe, Tavayah	7		
OHU	Johnson, Sharon	6		

Caseload of 16 - 24 Children (-2)			
СМО	Case Workers	#	
CHS	Carter, Maria	24	
LSF	Blocker, Amanda	24	
LSF*	Escartin Vega, Kathia	24	
OHU	Franklin, Kyra	23	
NTF	Mattison, Sharon	23	
LSF	Bon-Fiol, Nikol	23	
OHU	Stoudemire, Jamesia	23	
LSF	Coleman, Tangela	22	
LSF	Gonzalez, Jelitza	22	
LSF	Koons, Brittney	22	
CHS	Bouzi, Marie Edwige	21	
CHS	Bennett, Brianna	21	
LSF	Morris, Alundrea	21	
LSF	Lynch, Rodina	21	
LSF	Walker, Alicia	21	
LSF	Franklin, Yoshika	21	
LSF	Bickel, Sherry	20	
OHU	Nerove, Rachel	20	
LSF	Thomas, Tracy	20	
LSF	Malave, Luis	19	
CHS	Brown, Annie	19	
LSF	Willingham, Jadashia	19	
LSF	Durant, Paris	19	
OHU	Valencia, Alejandro	18	
LSF	Pamphile, Emmanuella	18	
OHU	Nelson, Chelsea	18	
CHS	Williams, Omisha	17	
NTF	Cruz, Ana	17	
NTF	Jones, Gwendolyn	17	
CHS	Richey, Amy	17	
LSF	Townes, Rachel	16	
LSF	Jefferson, Alana	16	

Caseload of 25 - 29 Children (-2)			
смо	Case Workers	#	
OHU	Neal, Rainbow	28	
LSF	Diamond, Savannah	28	
LSF	Ellis, Darren	27	
OHU	Kilbey, Alexis	27	
LSF	Hockenberry, Matthew	27	
OHU	Mcgahee, Timika	27	
OHU	Dziekan, Tiffany	26	
OHU	Cruz, Michelle	25	
OHU	Beach-Solmo, Amber	25	

Caseload of 30+ Children (+2)					
СМО	Case Workers	#			
OHU*	Respress, Johnathan	59			
OHU*	Fuentes, Norma	41			
OHU*	Villegas, Anna	39			
CHS	Hook, Kathryn	36			
OHU*	Washington, Woodrica	35			
CHS	Angulo, Kayla	34			
CHS	Hiers, Katherine	34			
OHU	Johnson, Randi	33			
OHU	Kohn, Ludessa	33			
CHS	Standen, Brayden	31			
OHU*	Simmons, Shannon	31			
CHS	Vegter, Hope	31			
CHS	Bain, Claire	31			
OHU	Brutus, Marie	31			
CHS	Covington, Walter	30			
OHU	Garcia, Anakeidie	30			

Unit Supervisors Carrying Cases (+2)				
СМО	Case Workers	#		
OHU*	Respress, Johnathan	59		
LSF	Newton, Kimberly	15		
CHS	Luskey, Taylor	8		
CHS	Cortes, Jennifer	6		
CHS	Washington, Victoria	2		
CHS	Denmark, Sandi	1		
LSF	Hayes, Tiffani	1		

Circuit 10 Children Active by Assignment Role for							
CMO TAYS, FTC and Adoption Workers							
Data as of 01/05/25							
Case Worker	Pri.	Sec.	ooc	Grand			

Case Worker	Pri.	Sec.	00C	Total	
Nieves, Carlos	42	2	0	44	
TAYS - CHS	42	2	0	44	
FTC - CHS	0	0	0	0	
Cortes, Jennifer	6	37	0	43	
Dawes, Dominique	6	8	0	14	
James, Aleah	0	13	0	13	
Whiting, Kari	0	0	0	0	
Adoptions - CHS	12	58	0	70	
Peralta, Joshua	34	0	0	34	
Jones, Dane	0	27	0	27	
TAYS - LSF	34	27	0	61	
Collins, Sara	1	64	0	65	
Hampton, Sharday	0	58	0	58	
Adoptions - LSF	1	122	0	123	
Metelus, Getro	5	23	1	29	
Sandbrook, Mary	6	24	0	30	
Vazquez, Roger	4	114	0	118	
TAYS - OHU	15	161	1	177	
Sherwood, Drake	0	1	0	1	
FTC - OHU	0	1	0	1	
Howe, Danielle	0	0	0	0	
Nettles, Markisha	17	4	0	21	
Southall, Akeva	13	2	0	15	
Ventura, Armando	8	3	2	13	
Brody, Jessica	0	4	0	4	
Adoptions - OHU		13	2 1	53	
TAYS Total		190	1	282	
FTC Total		1	0	1	
Adoptions Total		193	2	246	
Pri. = Primary - Sec. = Secondary - OOC = Out of County					

Data Source: FSFN Report - Children Active Receiving In-Home or Out-of-Home Services Daily Listing by District

# Healthcare Information (Medical, Dental, Immunization, and Psychotropic Medications)

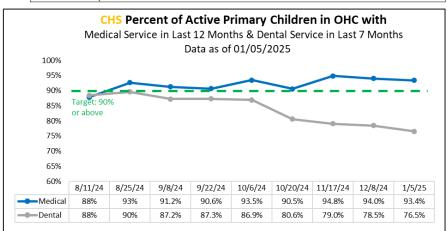
Data Entered Into FSFN for Children in Out-of-Home Care

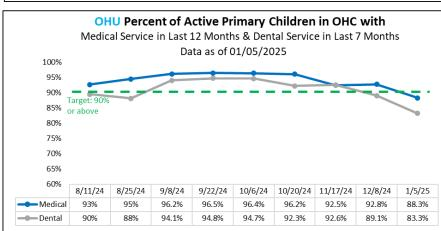
ricai	tii iiiioiiiia		ioi oilliaich ili	0110 43 01 017	30/2020
Agency	# of Children in OHC	% With a Medical Record in	% With Medical Service in last 12 Months		% with Immunizatio Up to Date

Health Information in ESEN for Children in OHC as of 01/05/2025

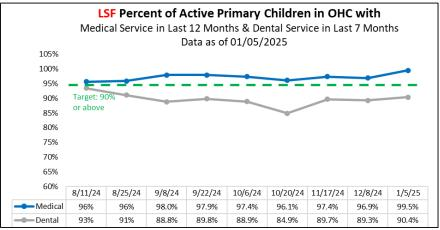
Agency	# of Children in OHC	Medical Record in FSFN	% With Medical Service in last 12 Months	% With Dental Service in Last 7 months	% with Immunizations Up to Date
CHS	317	100.0%	93.4%	76.5%	89.0%
LSF	382	100.0%	99.5%	90.4%	97.9%
OHU	377	100.0%	88.3%	83.3%	95.5%
HFC	1076	100.0%	93.8%	83.5%	94.4%
Statowide	15/109	QQ Q%	Q3 3%	82 5%	77 /1%

Source: FSFN report 1009 "Source: "Healthcare Service Information for OHC"





#### Health Information in FSFN as of 01/05/2025 # of Missing # of Medical # of Dental # of Medical **Appointments** Appointments Immunization Agency **Needing Update Needing Update** Records **Needing Update** 0 35 CHS 21 54 LSF 0 2 23 8 OHU 0 44 43 17 **HFC** 0 67 60 13 1035 3483 Statewide



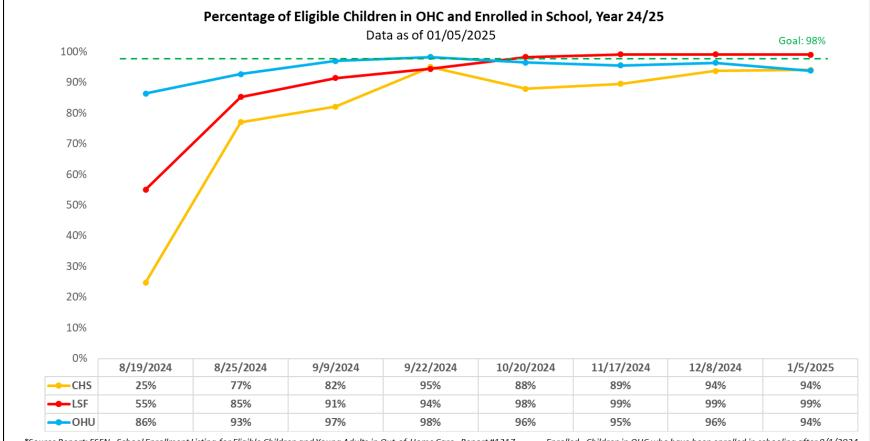
# Psychotropic Medications

Source: "Healthcare Service Information for OHC - Report 1009"

Number	Heartland For Children  Number of Children in Out-of-Home Care with at Least one Psyc. Medication							
	and	Percent of Child	dren w/ a Valid	Consent				
		Data as o	f 01/05/2025					
	All Children	% of Children	All Children	# of children w/	% w/ a current			
Agency	in OHC	in OHC w/	with Psyc	a current parent	parent or court			
	III OHC	Psyc Meds	Meds	or court order	order			
CHS	337	12.2%	41	41	100.0%			
LSF	395	10.1%	40	40	100.0%			
OHU	383	8.1%	31	31	100.0%			
HFC	1,116	10.0%	112	112	100.0%			
DCF	0	0.0%	0	0	0.0%			
Statewide 16,376 14.8% 2,430 2,396 98.6%								

1

School Enrollment Updated in FSFN for School Year 24/25						
СМО	Updated School Record	Eligible Children in OHC	Percent Updated			
CHS	205	218	94%			
LSF	208	210	99% 🐣			
OHU	225	240	94%			
Total	639	669	96%			

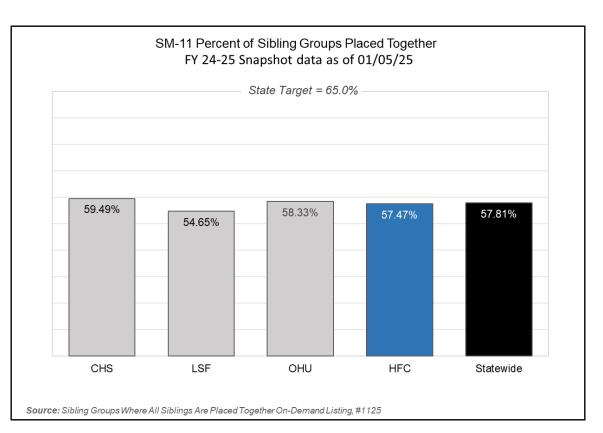


\*Source Report: FSFN - School Enrollment Listing for Eligible Children and Young Adults in Out-of-Home Care - Report #1217 Filter - Leady Agency: Heartland for Children

Enrolled - Children in OHC who have been enrolled in schooling after 8/1/2024

2

SM11 - Percent of Sibling Groups Placed Together FY 24-25 Snapshot data as of January 05, 2025					
Agency	Number of Cases w/ Siblings Together	<b>Total Cases</b> Sibling Groups	Percent of Siblings Placed Together		
CHS	47	79	59.49%		
LSF	47	86	54.65%		
ОНИ	56	96	58.33%		
HFC	150	261	57.47%		
Statewide	2,157	3,731	57.81%		
Source: Siblin	Source: Sibling Groups Where All Siblings Are Placed Together On-Demand Listing, #1125				

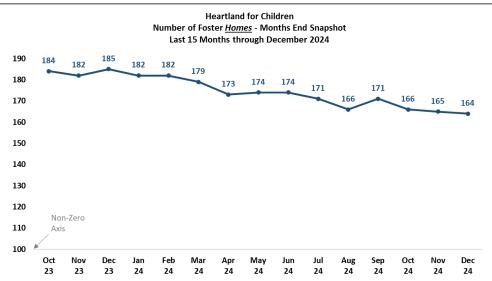


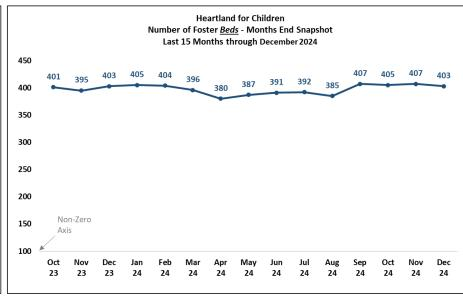
Number of sibling groups to achieve SM11 target – 28 Sibling Groups

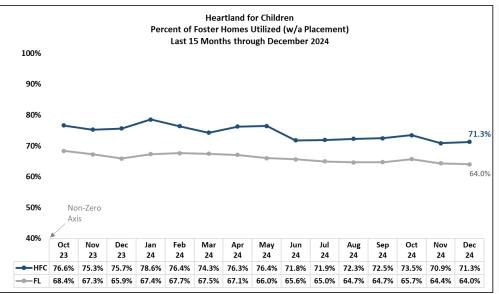
for Children

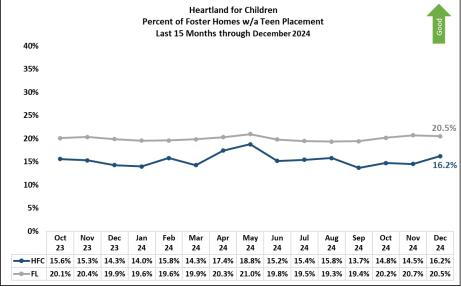
2

Percent of Foster Home Utilization and Teen Placement in a Foster Home









Heartland for Children						
Children in OHC who are Missing or Now Recovered						
1/5/2025						
	Current	Lata ATI	Recoveries	Late		
	Missing	Reports	Late ATL	Recoveries	Debriefs	
CHS	2	0	0	1	0	
LSF	1	0	0	0	0	
OHU	1	0	0	0	0	
CPI	1	1	0	2	0	
Total	5	1	0	3	0	
Source: HFC MCR Tracking Log $ATL = Attempts to Locate$						

Percent of Completed In-Home Safety Plans under 180 Effective Days - Target: 95.0%



In-Home Safety Plan Management							
Percent of Completed In-Home Safety Plans under 180 Effective Days							
	Data as of 01/05/2025						
Agency	No -or- Expired	Complete & Valid	<b>Total Required</b>	Percentage			
Agency	Safety Plans Safety Plans Safety Pla		Safety Plans	Complete			
CHS 2		97	99	98.0%			
LSF 0		86	86	100.0%			
OHU 5		79	84	94.0%			
NTF 1		80	81	98.8%			
HFC Total*	8	342	350	97.71%			

6658

Source Report: Case Management Safety Management Listing - OCWDRU Report #1301

7143

93.21%



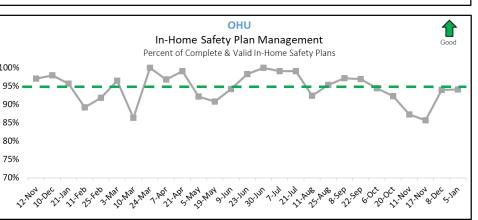


485

Statewide

Target of 95%









24

Child Placement Agreement Errors  Data as of 01/05/2025								
	The 17 active CPA's with errors contain the 26 total errors.							
Agency	Total CPA's Needing Correction	Non-Active CPA's Needing Closure	Total Active CPA's not Completed	New CPA Need ed	Need to Upload Signed Agreement	Need Supervisor Approval	No Provider Listed	Total Errors
CHS	17	4	13	8	6	3	3	20
LSF	4	3	1	1		1		2
OHU	3	0	3	1	2		1	4
Total	24	7	17	10	8	4	4	26

Percent of Children with an Active Completed CPA
Data as of 01/05/2025

Agency	Total Active CPA's	CPA's Fully Completed	% of Completed CPA's
CHS	38	25	66%
LSF	23	22	96%
OHU	8	5	63%
Total	69	52	75%
	_		

Source: FSFN - Child Placement Agreement Status - OCWDRU Report #1256 Criteria: Children with an CPA Effective Date.

# **Unified Home Studies – Approval Status**

Criteria: Children with a CPA Effective Date.

Cases with a Pending or No UHS – 45+ Days Past Due; Data-as-of: 01/02/2025

Source: FSFN - Child Placement Agreement Status for Children in Out-of-Home Care On-Demand Listing - OCWDRU Report #1256



Relative / Non-Relative Unified Home Study Approval Status 45 Days since Case Transfer - Past Due				
Agency	# of UHS	Status - Pending	Status - No UHS	
CHS	4	1	3	
LSF	8	4	4	
OHU	8	1	7	
Total	20	6	14	



# **Community Based Care Lead Agency Map**

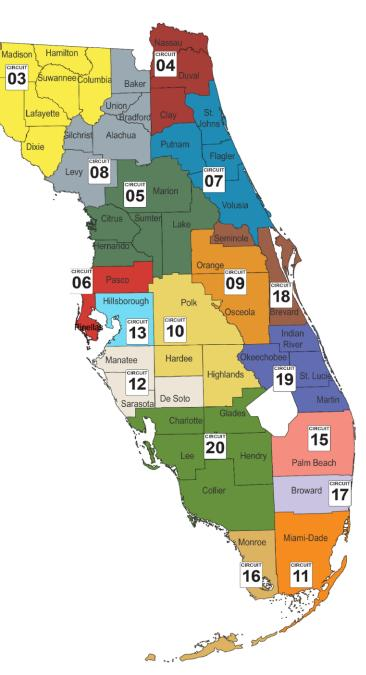
Taylor

Gadsden

02



I				LEGEND	
ı	Circ	rcuit Region Counties			Lead Agency
ı		1	- region	Escambia, Okaloosa, Santa Rosa, Walton	Families First Network
		2	North West	Franklin, Gadsden, Jefferson, Leon, Liberty, Wakulla	Northwest Florida Health Network
		14		Bay, Calhoun, Gulf, Holmes, Jackson, Washington	Northwest Florida Health Network
		3		Columbia, Dixie, Hamilton, Lafayette, Madison, Suwannee, Taylor	Partnership for Strong Families
		4		Clay	Kids First of Florida, Inc.
		4	North	Duval, Nassau	Family Support Services of North Florida, Inc
		7	East	St. Johns	St. Johns County Board of Commissioners
		7		Flagler, Putnam, Volusia	Community Partnership for Children, Inc.
		8		Alachua, Baker, Bradford, Gilchrist, Levy, Union	Partnership for Strong Families
		5	Central	Citrus, Hernando, Lake, Marion, Sumter	Kids Central, Inc.
		9		Orange, Osceola	Family Partnerships of Central Florida
		10		Hardee, Highlands, Polk	Heartland For Children
		18		Seminole, Brevard	Family Partnerships of Central Florida
		6		Pasco, Pinellas	Family Support Services of SunCoast
		12	Sun	DeSoto, Manatee, Sarasota	Safe Children Coalition
		13	Coast	Hillsborough	Children's Network of Hillsborough
		20		Charlotte, Collier, Glades, Hendry, Lee	Children's Network of Southwest Florida
		15		Palm Beach	ChildNet, Inc.
		17	South East	Broward	ChildNet, Inc.
		19		Indian River, Martin, Okeechobee, St. Lucie	Communities Connected for Kids
		11	Southern	Miami-Dade	Citrus Family Care Network
		16	Southern	Monroe	Citrus Family Care Network





# Resource News Flash | January 2025

### **DATES FOR JANUARY**

- 1/1 Happy New Year!
- Human Trafficking Prevention Month
- National Mentorina Month

## **SAFETY RESOURCES**

#### Internet Safety and Tips

- <u>Information, Advice and Support to Keep Children Safe Online</u> (internetmatters.org)
- NetSmartz Home (missingkids.org)

#### Safe Sleep

www.ounce.org/safe\_sleep.html

#### Swim Safety Tips

- Pool Party Water Safety Tips: bit.lv/41UoFcY
- Water Safety Tips: <u>ounce.org/water safety.html</u>

#### **Hot Car Safety Tips**

nhtsa.aov/campaian/heatstroke

# **COMMUNITY RESOURCES**

#### **Hurricane Resources**

- heartlandforchildren.ora/hurricane
- Local info: <u>www.uwcf.org/hurricane</u>
- Storm updates:
- https://www.floridadisaster.org/updates/
- Shelter Information:
  - floridadisaster.org/shelter-status/
- Evacuation Orders:
- floridadisaster.ora/evacuation-orders/
- Power Outages: <u>psc.state.fl.us/hurricane-report</u>

#### Polk County Free Things To Do

https://lakelandmom.com/free-things-to-doin-lakeland/

#### **Polk Plays**

- Does your child use a school readiness voucher through the Early Learning Coalition of Polk County?
- Are you a Polk County resident with an EBT SNAP card?

If you answer yes to EITHER of these questions, you can receive a FREE one-year membership to Florida Children's Museum. Membership includes all members of your household. Learn more and sign up at polkplays.org

#### Free Books for Children 0-5

uwcf.org/dolly-partons-imagination-library/

#### United Way's 211

Call 211 or visit 211.org

Getting free confidential help for needs such as food, housing, employment, utilities, mental health and much more is just a text, call, or click away.

#### **ECHO Ministries**

Help provide tangible needs to children in foster, adoptive, relative and non-relative care.

To Donate: ECHO Distribution Center every Wednesday from 9AM-12PM at 3825 Century Blvd Unit 1A, Lakeland, FL. https://www.echoministriesflorida.net/

#### Find Help (Previously Aunt Bertha)

https://www.findhelp.org/

Find local resources for food, health, housing, employment programs & other community resources in seconds.

#### Take the All4Health FL Community Survey

https://www.surveymonkey.com/r/All4HealthFL25

# HOPE FLORIDA A PATHWAY TO PROSPERITY Call 850-300-HOPE

myflfamilies.com/services/hope-florida

Services offered by Hope Navigators:

- Identifying goals and barriers
- Referrals to local, community-based partners
- One-on-one support to develop a plan to achieve economic-self sufficiency

#### Autism/ASD Support Group

Last Friday of each month 10AM-11:30AM
At Bonnet Springs Park in Lakeland
Childcare will be provided.
Please call (813) 455-2846 or
email Efigueroa2@usf.edu to register.

#### Circuit 10 Children's Mental & Behavioral Health Resources

https://sites.google.com/view/floridac10 mhbhresources/home

On this site you will find:

- Heartland for Children's Parent Portal
- MyFloridaMyFamily Community Services
- Florida Mobile Response Team- 24/7 Crisis Assistance
- Florida Statewide Medicaid Managed Care
- Florida Association of Christian Child Caring Agencies
- Florida Network Short-term Residential Programs
- Center for Autism Related Disabilities (CARD)
- National Alliance on Mental Illness
- Post Adoption Support
- Zebra Coalition
- Central FL Behavioral Health Network
- Hope Florida A Pathway to Prosperity

#### **Food Distribution Schedule**

Polk, Highlands and Hardee Counties Food Distribution Sites

uwcf.org/initiatives/endhunger/schedule/

#### **Healthy Families Florida**

Family support and coaching program that helps parents provide the safe and stable environments children need for healthy growth and development. healthyfamiliesfla.org/programs map.html

#### **Domestic Violence Services**

Peace River Center's Domestic Violence
Program provides free, confidential services for
individuals affected by domestic violence,
sexual assault and human trafficking crimes,
their family members and friends in Polk, Hardee
and Highlands counties.

**24-Hour Domestic Violence Crisis Lines Hardee/Highlands** 863.386.1167 **Polk** 863.413.2700

Victim Services Office Line 863.413.2708
Victim Services – Polk County 1860 South
Crystal Lake Drive, Lakeland, FL 33801
Victim Services – Hardee/Highlands
Counties

1570 Lakeview Drive, Sebring, FL 33870

## **HFC EVENTS**

#### **Foster Care Info Nights**

Monday, January 13<sup>th</sup> at 6:30PM Virtual – Register to receive link.

Tuesday, January 28<sup>th</sup> at 6PM Historic Train Depot 120 W Park St. Auburndale

Register: 863-519-8900 x 289

#### HFC's "Let's Talk About it" Podcast

where we provide education and resources for family matters in Polk, Highlands and Hardee Counties Apple Podcasts / Anchor / Spotify / YouTube



# Resource News Flash | January 2025

## POLK COUNTY

### Free Trainings for Parents & Teachers

Early Learning Coalition of Polk County is hosting classes in multiple locations providing tools and resources and food. Space is limited.

Register here: https://bit.ly/3AJgNz3

#### Peer Recovery Center

Center for Behavioral Health Annex 1501 1st Street South, Winter Haven, FL 33880 Hours: Monday – Friday from 9AM-3PM The center is a place for adults with a mental health diagnosis to receive education, support, resources and socialization.

Contact: (863) 293-1121 x 205789 for more info

#### Florida Children Museum

400 Bonnet Springs Blvd. Lakeland, FL 33815 Contact: (863) 687-3869 https://explorefcm.org

### Carol Jenkin Barnett United Way Resource Center

Offers weekly classes for children from infants through age 5 where parents and children will learn and socialize as they participate in fun, stimulating, developmental activities. These classes are FREE and a great opportunity to meet other moms and caregivers.

- Breast Feeding Support Group
- Autism/ASD Support Group
- Child Development Classes
- Free Tax Prep
- Healthcare Navigator
- Free Child Development Screenings (1st Wednesday and 3rd Monday each month)
- Infant Massage Classes

Location: 400 Bonnet Springs Blvd. Lakeland, FL 33815 https://uwcf.org/resourcecenter/

## HIGHLANDS COUNTY

#### Swimming Lessons at YMCA

http://www.highlandsymca.org/aquatics.htm

#### Champion for Children

Provides child abuse and neglect prevention programs and early-intervention services to children and families in Highlands County.

Contact for more info about the documentary **RESILIENCE: The Biology of Stress and the Science of Hope** which talks about the connection between trauma and health.

Office: (863) 382-2905

https://www.championforchildren.org/

#### Children's Museum of the Highlands

Hands on Learning for Ages 1-12 Cost: \$8/per person (ages 1+) for all day play. 219 N Ridgewood Dr. Sebring, Florida (863) 451-5385 (contact museum for updated hours)

#### Preservers of Life

Highlands County Community Nursing Organization This organization provides prevention healthcare and helps businesses and individuals integrate holistic health and wellness practices.

Kasey Pacheco, Community Nurse Collaborator Kasey@preserversoflife.com | (863) 420-5255

#### FREE GED Prep & ESOL Classes

South Florida State College is offering free classes for adults in Highlands and Hardee Counties to improve adult literacy.

Contact: Sari Crews

863-784-7473 | sari.crews@southflorida.edu https://www.southflorida.edu/future-students/generaleducational-development-program-ged

## HARDEE COUNTY

### Hardee County Swimming Resources

<u>Swim Lessons | Florida Department of Health in Hardee (floridahealth.gov)</u>

#### Hardee Help Center

A Christ-centered community service organization bringing hope & healing to Hardee County families in difficult seasons of life.

713 E Bay Street Wauchula, FL 33873

Contact: info@hardeehelpcenter.com | 863-773-0034

#### Visit Hardee

Website for upcoming events, community updates and resources: <a href="https://www.visithardee.com/events">https://www.visithardee.com/events</a>

#### FREE GED Prep & ESOL Classes

South Florida State College is offering free classes for adults in Highlands and Hardee Counties to improve adult literacy.

Contact: Sari Crews

863-784-7473 | sari.crews@southflorida.edu https://www.southflorida.edu/future-students/generaleducational-development-program-ged